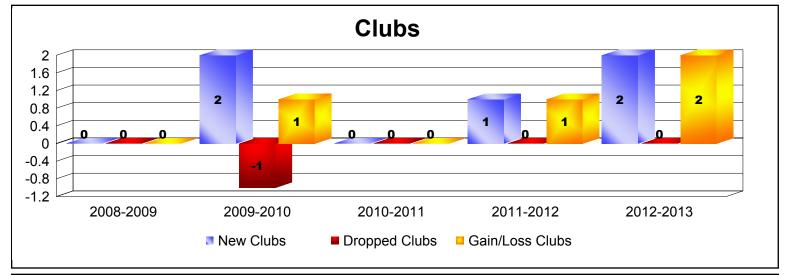
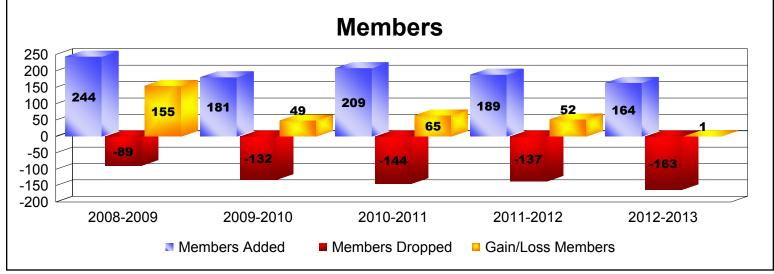
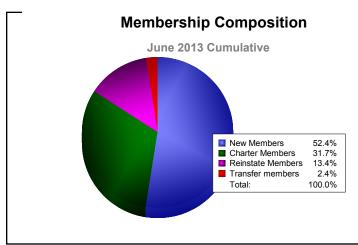
District LD 6

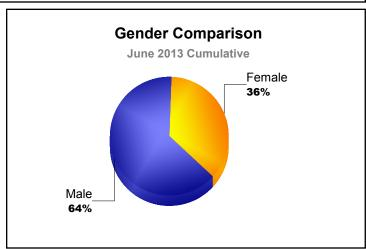
As of June 2013 Cumulative

Year	New Clubs	Dropped Clubs	Gain/ Loss Clubs	New Members	Charter Members	Reinstate Members	Transfer Members	Total Member Added	Total Members Dropped	Gain/ Loss Members
2008-2009	0	0	0	185	0	56	3	244	-89	155
2009-2010	2	-1	1	131	48	2	0	181	-132	49
2010-2011	0	0	0	172	15	22	0	209	-144	65
2011-2012	1	0	1	158	20	11	0	189	-137	52
2012-2013	2	0	2	86	52	22	4	164	-163	1
Average	1	0	1	146	27	23	1	197	-133	64









MBR0065 Page 1 of 1 9/12/2013 11:21:53AM